

Werner Bijkerk Head of the Research Department

SROCC, Ahead of the Curve Training Panel Toronto, 22 May 2013



INTERNATIONAL ORGANIZATION OF SECURITIES COMMISSIONS

Disclaimer

The views and opinions presented in this presentation are of the presenter only and do not necessarily reflect the views and opinions of IOSCO or its individual members.

Agenda

- Introduction
- Risks

Agenda

- Introduction
- Risks

Introduction

- Research Function of IOSCO working on emerging risks (SCRR; Research Department)
- Work:
 - Securities Markets Risk Outlook
 - Risk Identification Methodology
 - Risk Dashboard
 - Risk Roundtables
 - Risk Surveys
 - Market Intelligence
 - Consultation of IOSCO Committees
 - Input to FSB work streams
 - Exploratory analysis cyber crime



INTERNATIONAL ORGANIZATION OF SECURITIES COMMISSIONS

Introduction

Conclusions of Securities Markets Risk Outlook 2012:

	Low	Moderate	High
Unintended consequences of Central			
Clearing			
Systemic implications of high frequency			
trading			
Risk build-up via shadow banking			
activities			
Structured retail product innovation			
Inadequate disclosure of financial risks			
Risks from regulatory uncertainty			

Source: IOSCO Research Department.

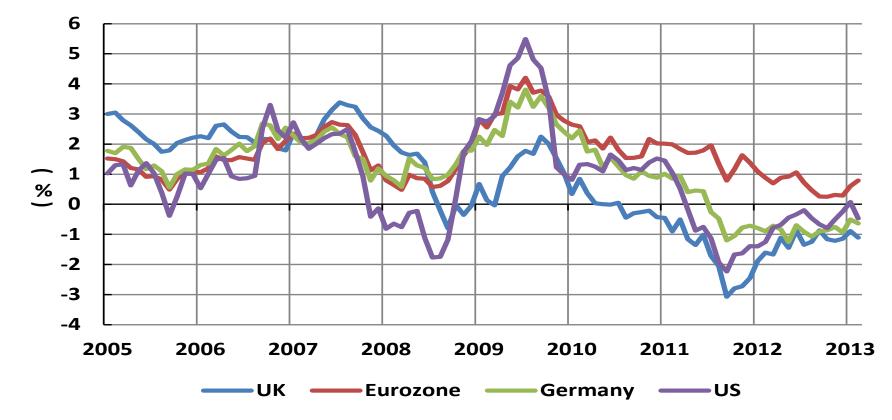
Agenda

- Introduction
- Risks

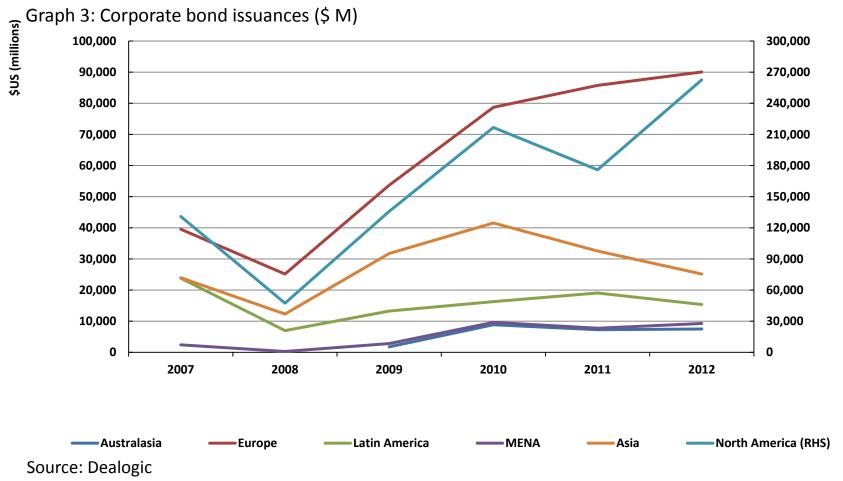
- Low interest rate environment
- Collateral in a stressed funding environment
- Derivatives markets
- Cyber-crime

- Low interest rate environment
- Collateral in a stressed funding environment
- Derivatives markets
- Cyber-crime

Expansionary monetary policies reduce real interest rates to maintain the functioning of the financial markets and to combat the recession

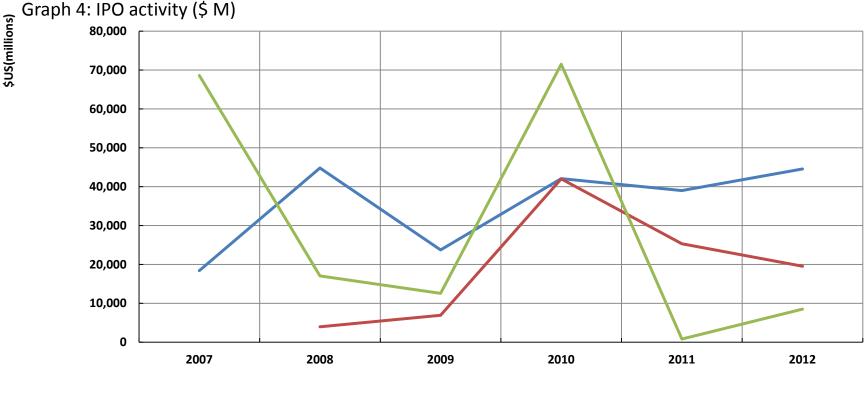


 Cheap borrowing for big firms (not SME's) drive corporate bond issuances up...



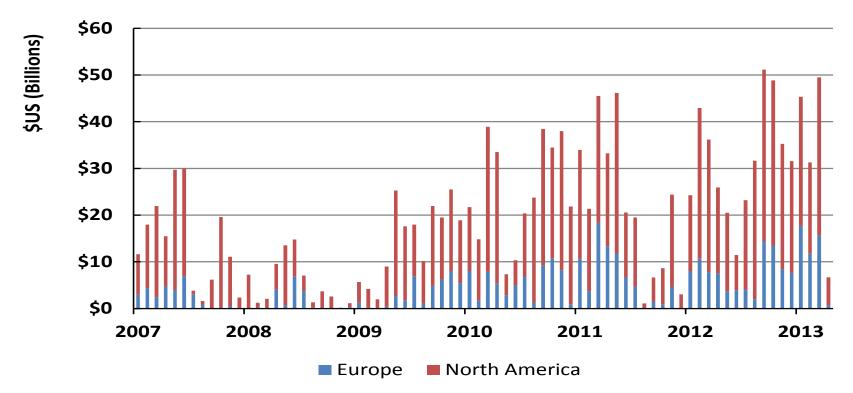
\$US (millions)

• While IPOs on the equity markets seems less attractive for firm's funding...



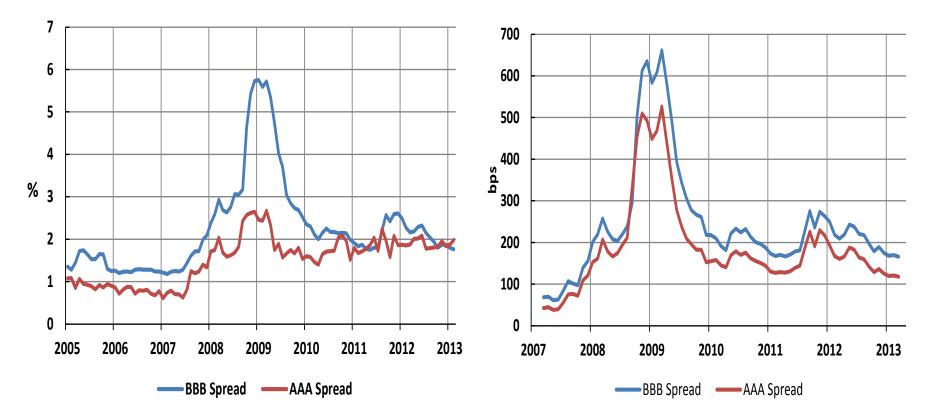
Americas — Asia Pacific — Europe

 Certain segments of bond markets show high volumes of issuance, especially high yield in the US – EU shows moderate levels...



Graph 5: High yield corporate bond issuance per month (\$ bn)

Graph 6A .Private sector spreads over 10yr Government treasuries (percentage points), US Graph 6B. Private sector spreads over generic Iboxx 10yr yields (percentage points), Euro area



IOSCO Risk Dashboard, Bloomberg

Trends:

- High yield bonds sold through collective investment schemes and retail structured products/exchange traded funds and products (ETF, ETP).
- In certain countries search for yield goes into real estate and real estate funds.

Some questions about the risks:

- Do investors know the risks?
- What if interest rates go up or stay low for a very long period?
- Could there be problems of investors being locked in?

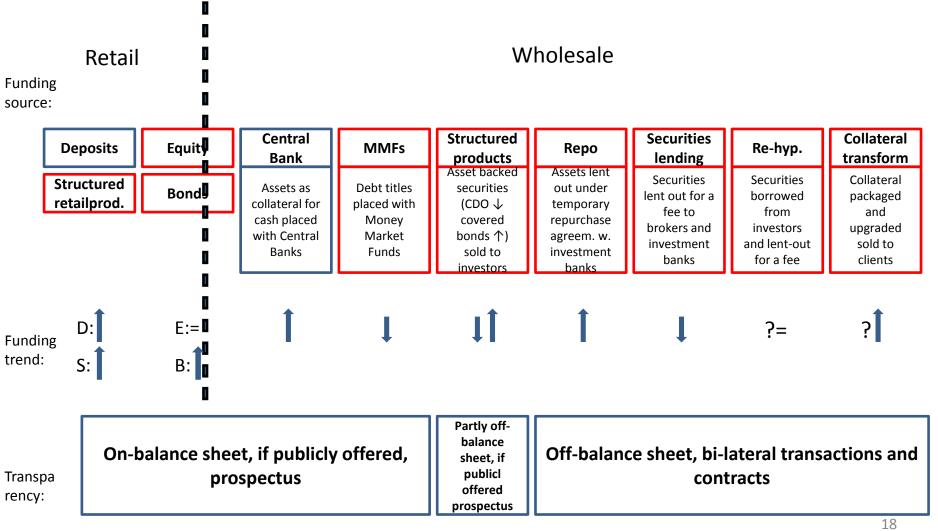
And a question about an opportunity for the stimulation of financial stability/global economy:

– What are the ideas for the inclusion of SME's?

- Low interest rate environment
- Collateral in a stressed funding environment
- Derivatives markets
- Cyber-crime

Trends:

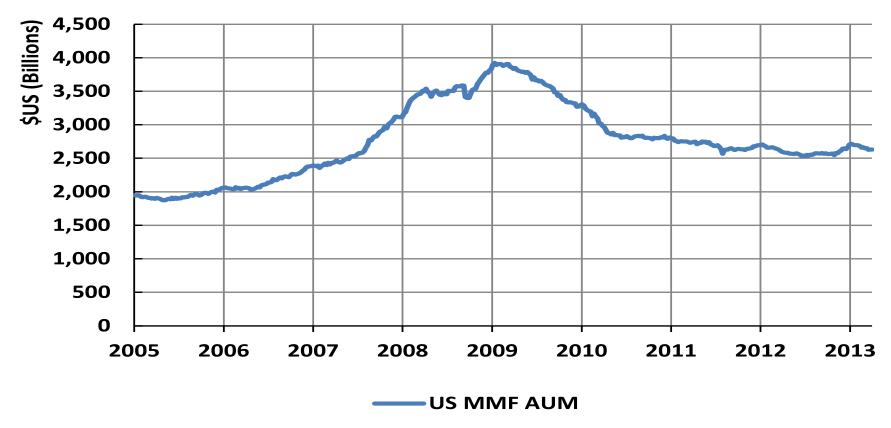
- Available high quality <u>collateral has shrunk</u> from \$ 10 trillion in 2007 to \$ 6 trillion in recent years (IMF)
- Shift from <u>unsecured to secured financing</u> as confidence has dropped
- Funding environment <u>changed by regulation</u>:
 - Basel capital rules (huge impact on collateral)
 - MMF rules (e.g. shortened maturities)
 - Margin requirements OTC derivatives (expected huge impact on collateral)
 - Rules on structured finance products
- Collateral squeeze...



Source: IOSCO Research Department

• MMFs AUM is back at pre-crisis levels after huge outflows

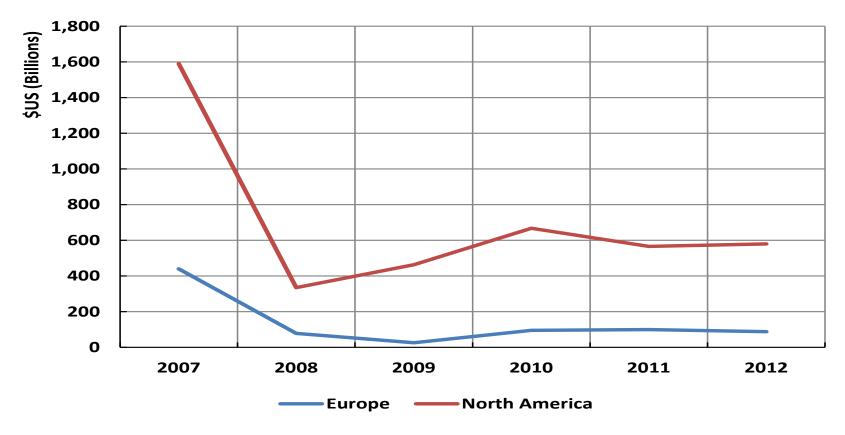
Graph 7: Asset under management of US MMFs (\$ bn)



Source: IOSCO Risk Dashboard, Bloomberg, ICI

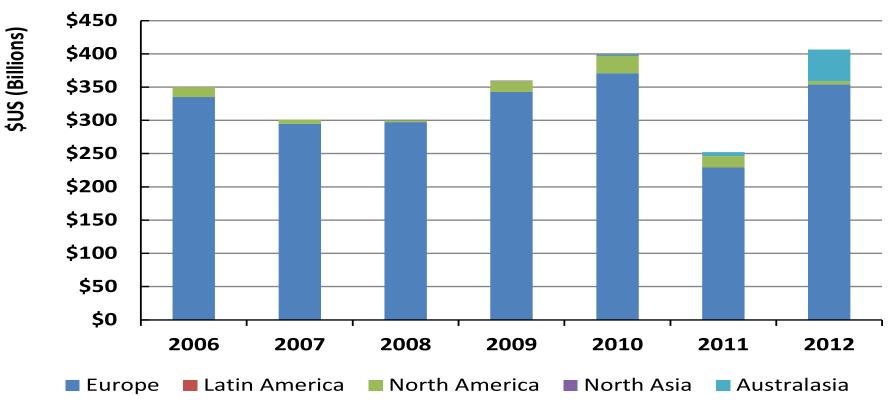
• Issuance of structured products (ex. covered bonds) has fallen...

Graph 8: Issuance of structured products in EU and US (\$ bn)



Source: IOSCO Risk Dashboard, Dealogic

• Issuance of covered bonds has grown from 2007 to 2012, and is a merely European funding vehicle...



Graph 9: Issuance of covered bond (\$ bn)

Source: IOSCO Risk Dashboard, Dealogic

	before crisis	now
Collateral	\$ 10 trillion	\$6 trillion
Money Market Funds (US)	\$2.5 trillion	\$2.7 trillion
Structured products (US)	\$1.6 trillion	\$600 billion
Structured products (EU)	\$420 billion	\$100 billion
Covered bonds	\$300 billion	\$400 billion
Securities lending	\$1.7 trillion	\$1 trillion
Triparty repo (US)	\$2.5 trillion	\$2 trillion
Repo market (EU)	€4.6 trillion	€6.2 trillion
Collateral transformation	?	?
G7 GDP	\$32.4 trillion	\$35.7 trillion
Source: IOSCO RD, IMF, M. Singh (2013), De		

- Collateral transformation is a new service and we don't know exactly what it is, nor how big it is...
- We know that it is off-balance sheet
- Just as certain structured products, repo, securities lending and re-hypothecation

Some questions about the risks:

- Is there (implicit) leverage being created by banks?
- Are risks being hide or shifted out of the regulator's sight?
- How long are the collateral chains?
- Where do the risks pool?
- How big are the interdependencies with CCPs?

- Low interest rate environment
- Collateral in a stressed funding environment
- Derivatives markets
- Cyber-crime

Derivatives markets

CCPs concentrate risks and provide transparency. Last years' CCP usage increased considerably.

ССР	Region	Product	Dec-11 (\$US, billions)	Dec12 (\$US, billions)	% Chg	
СМЕ	US	IRS	\$114	\$1,300	1040%	
SGX	ASIA	IRS	\$184	\$251	36%	
LCH	EU	IRS	\$283	\$339	20%	
Japan SCC	Asia	IRS	-	\$1,280	n/a	
СМЕ	US	CDX	\$15	\$98	553%	
LCH	EU	CDS & ITRAXX	\$68	\$135	99%	
ICE	US	CDS & CDX	\$12,000	\$21,000	72%	
ICE	EU	CDS & ITRAXX	\$8,000	\$12,000	40%	
Japan SCC	Asia	CDS	-	\$3,300	n/a	
CLS	Global	FX	\$4,380*	\$4,610	5%	
LCH	EU	FX	-	\$115	n/a	
Source: CME, Singapore Stock Exchange, LCH Clearnet, ICE, CLS, SCC, theOT Cspace; compiled by IOSCO Research Notes: * Data as at						
Jan 2012;					25	

 Table 2: Notional volumes of selected CCPs around the globe 2011 - 2012

Derivatives markets

Issues:

- Collateral absorbed by CCPs. Further squeeze?
- CCPs following similar risk management model amplification?
- CCPs accepting lower quality collateral race to the bottom?
- CCPs becoming active derivatives shops?
- Enhanced interconnection with banks more concentrated risk?
- What is the resilience of the system:
 - In the case of a huge margin call?
 - In the case a big trader/bank fails?
- Where are the weak spots in the network?

- Low interest rate environment
- Collateral in a stressed funding environment
- Derivatives markets
- Cyber-crime

Cyber crime

Issues:

- Financial system relies on technological infrastructure.
- Nature of cyber-crime is changing more sophisticated.
- Methods, motives, purposes and consequences not clear.
- Attack: not an 'if' but a 'when' question.

Questions:

- Systemic impact?
- How vulnerable are financial market infrastructures?
- Awareness is growing, but are regulators prepared?